

City of Keene

Community Development Department

All information needed to accurately complete this form will be found in the manufacture's installation manual. A Permit Application will also need to be completed and submitted along with this application.

1. Building Location and Owner					
Site Address:					
Owner:	Pho	one:			
2. Check all that apply					
 □ Wood Stove □ Pellet Stove □ Existing Chimney Must have either: flue □ metal liner □ □ New Manufactured Metal Chimney □ New Masonry Chimney 					
3. <u>Stove</u>					
Manufacturer/Name:					
Model: Test Label:					
	Front	Rear	Sides		
Combustibles					
Non-combustible wall protection with 1" air space					
Concrete/Masonry					

4. Floor Covering

For all stoves: a non-combustible flooring with not less than 1 hour fire resistance must extend beyond the stove according to the following table, unless documentation by the manufacturer shows otherwise.

	Minimum	Your Installation
Rear	8"	
Side	8"	
Front Door	18"	

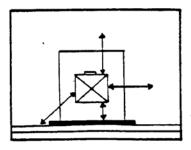
5. Stove Connector Pipe

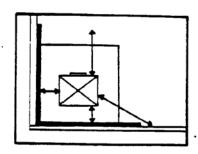
Manufacturer/Name:	
Model:	
Test Lahel·	

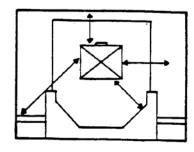
	Minimum	Your Installation
Single wall	18"	
Double wall	6"	
Single wall w/ shield	12"	

6. Stove Placement

Provide dimensions from your manufacturer's installation manual.







7. Floor Plan

Include dimensions and the use of the room.

